
Making Fishing Nets

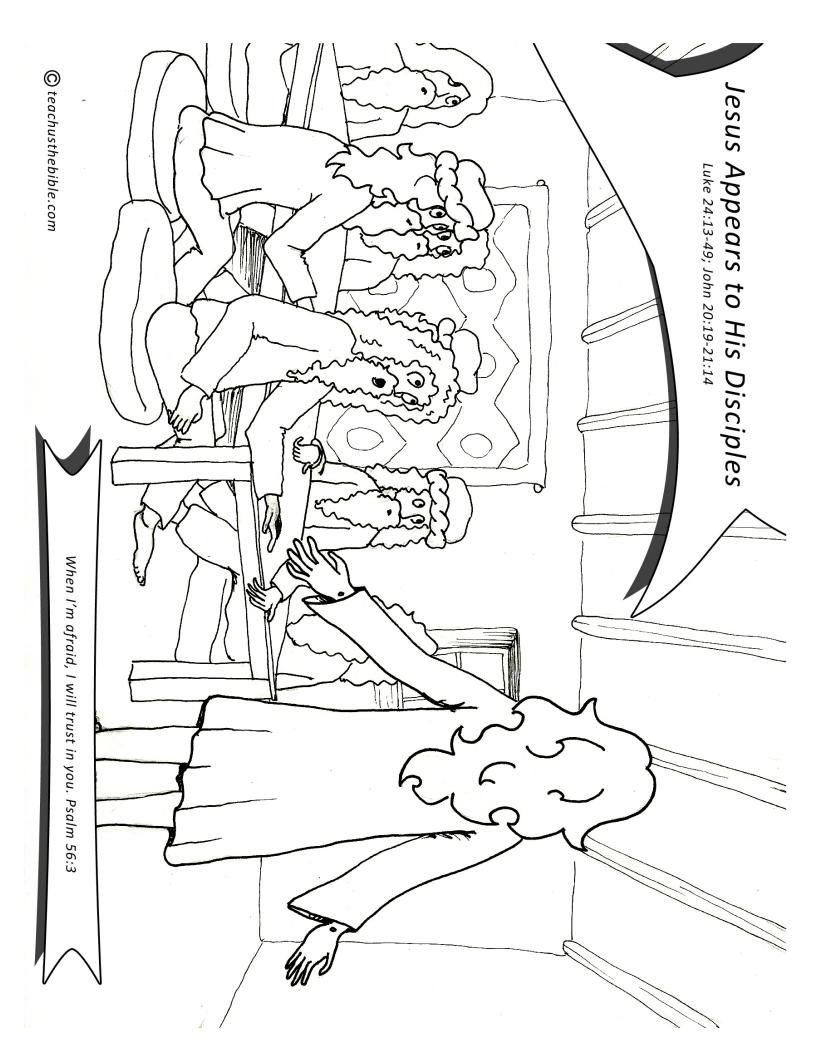
Scripture He said, "Throw your net on the right side of the boat. There you will find some fish." When they did, they could not pull the net into the boat. There were too many fish in it. John 21:6

Supplies sticks, string or yarn, items to test the strength


Use your imagination to create a net made of string and sticks.

- 1. Cut several strings to the length you want. The length of the string determines how big your net will be.
- Tie the strings to one of the sticks and then tie them in the same order to another stick. Leave a small or large space between the strings based on what kind of items you want your net to hold.
- 3. Then take more cut strings and starting close to one of the sticks start tying the strings together. Going across, make a knot at each place the strings intersect from one side to the other.
- 4. Repeat with strings until you reach the other stick leaving space in between the strings. The spaces can be large or small depending on the size of the item you want the net to hold
- 5. Once your net is complete, test the strength by adding books, shoes, etc to see how many each can hold.





BibleWise



Doubting Thomas

Copyright © 2013, BibleWise. All Rights Reserved. Drawing by Kathryn Wojno .

Jesus Appears to His Disciples

But he said to them, "Unless I see the nail marks in his hands and put my finger where the nails were, and put my hand into his side, I will not believe it." John 20:25


Based on John 20:19-31 (NIV)



Y	1	M	N	P	S	M	В	1	D)	Y	D	1	S	
C	X	1	T	A	T	F	M	L	H	0	Y	W	A	X	
W	X	R	K	N	Y	G	X	P	0	F	0	M	E	D	
X	M	A	D	V	Y	G	E	A	X	C	0	R	E	H	
R	X	C	C	1	٧	D	R	L	×	н	K	V	s	A	
т	L	L	U	V	E	D	A	E	T	N	E	E	D	M	
T	K	E	\$	H	E	H	1	R	C	1	N	s	D	S	
0	X	S	C	W	8	A	S	S	L	0	C	Y	N	T	
G	R	U	0	L	K	N	Z	E	c	L	R	G	D	N	
E	0	H	D	Q	2	D	8	H	1	1	1	D	E	P	
T	S	1	U	1	J	S	A	S	R	S	P	F	E	Z	
н	N	T	F	Ε	K	D	P	1	A	М	1	L	8	D	
E	T	W	U	S	N	K	D	D	U	L	G	E	E	E	
R	5	R	N	U	K	P.	s	E	5	L	٧	H	N	S	
R	P	T	٧	s	٧	D	0	U	В	T	1	N	G	8	

JESUS	TOGETHER	DOUBTING.	RECORDED BELIEVED DISCIPLES LOCKED		
MIRACLES	SIGNS	SHOWED			
DOORS	LIFE	HANDS			
TOUCHED	THOMAS	SIDE			

BibleWise



Jesus and his disciples

Copyright © 2008, BibleWise. All Rights Reserved. Drawing by JJ Johnston.





BIBLE WORKSHEET

DISCIPLE FACTS

Draw a line from the disciple's name to the fact about him.

Andrew

Bartholomew

James, the Elder

James, the Younger

John

Judas

Jude

Matthew

Peter

Philip

Simon

Thomas



1. Jude's brother



2. Doubted Yeshua's resurrection



3. Brother of James



4. Brought Nathanael to Yeshua



5. Son of Zebedee



6. Peter's brother



7. Tax-collector



8. Brother of James the Younger



9. Name means Son of Tolmai



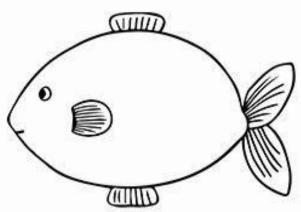
10. Denied knowing Yeshua three times



11. A zealot

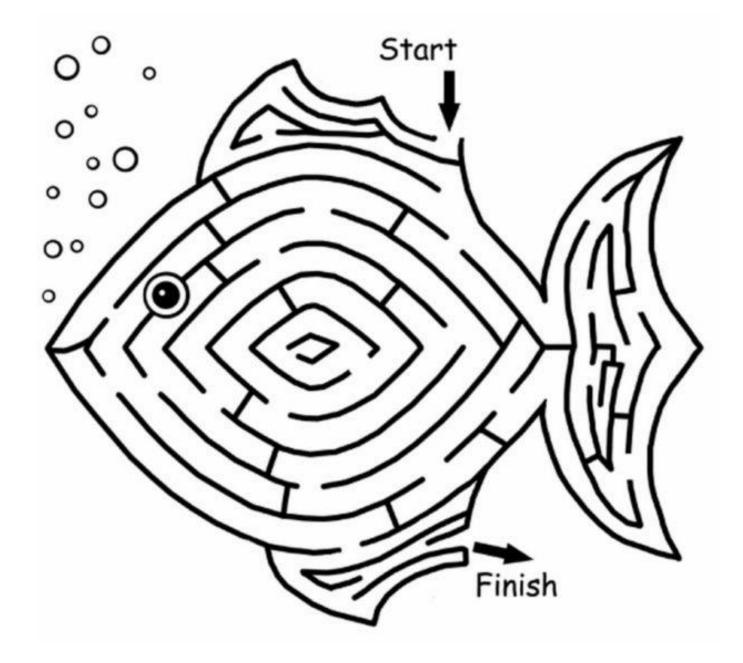


12. Betrayed Yeshua



An swers: An drew = 6, 8 artho b mew = 9, 1 ames the Bder = 5, 1 ames the Younger = 1, 1 oh n = 3, 1 u de = 8, Matthew = 7, Peter = 10, Philip = 4, 5 imon = 11, Thomas = 2.

I like to follow Jesus!



From now on, you will fish for people. Luke 5:10b





WORD SEARCH

MARY, MARTHA & LAZARUS

PYNHQJMXEIXJTYNFXQLE
QQABXABBBRTRJGLNTVFAE
MCCENTUMK EUFBBVEHFZL
WKKXOXSJVTACAVEUEGAO
LODTMIXQLZHWDSSCKXRF
DIAQBBNQWJPAYTWDMSUW
SGNKHGXTSVQYNRDDNTSF
VVBEPAYGOYEYNOTR
SDNGNENESAJEDOWVFNYI
MHTSLSJDHCTSUJLIENE
FAFEETTGATWHIEILSRL

